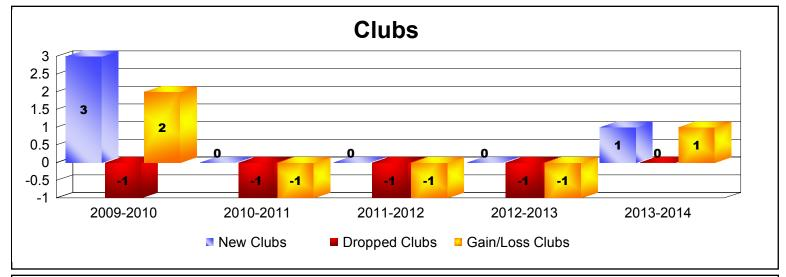
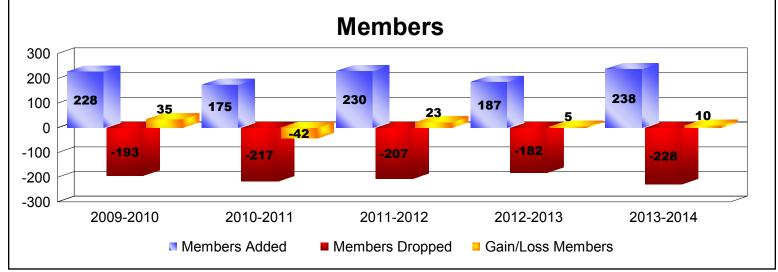
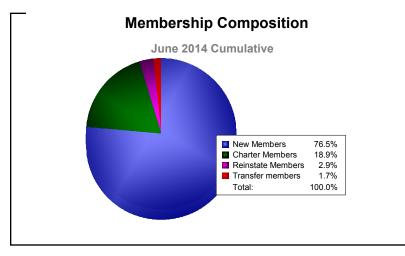
District 12 L

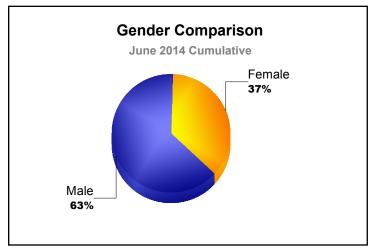
As of June 2014 Cumulative

Year	New Clubs	Dropped Clubs	Gain/ Loss Clubs	New Members	Charter Members	Reinstate Members	Transfer Members	Total Member Added	Total Members Dropped	Gain/ Loss Members
2009-2010	3	-1	2	145	78	5	0	228	-193	35
2010-2011	0	-1	-1	159	7	6	3	175	-217	-42
2011-2012	0	-1	-1	212	0	11	7	230	-207	23
2012-2013	0	-1	-1	180	0	2	5	187	-182	5
2013-2014	1	0	1	182	45	7	4	238	-228	10
Average	1	-1	0	176	26	6	4	212	-205	6









MBR0065 Page 1 of 1 9/2/2014 12:32:03PM